# Pest Management Considerations for Kansas

Rex Friesen, Ph.D.

Southern Kansas Cotton Growers Co-Op, Inc. Anthony, KS, and Winfield, KS

#### Key Points to Integrated Pest Management (IPM) in Cotton

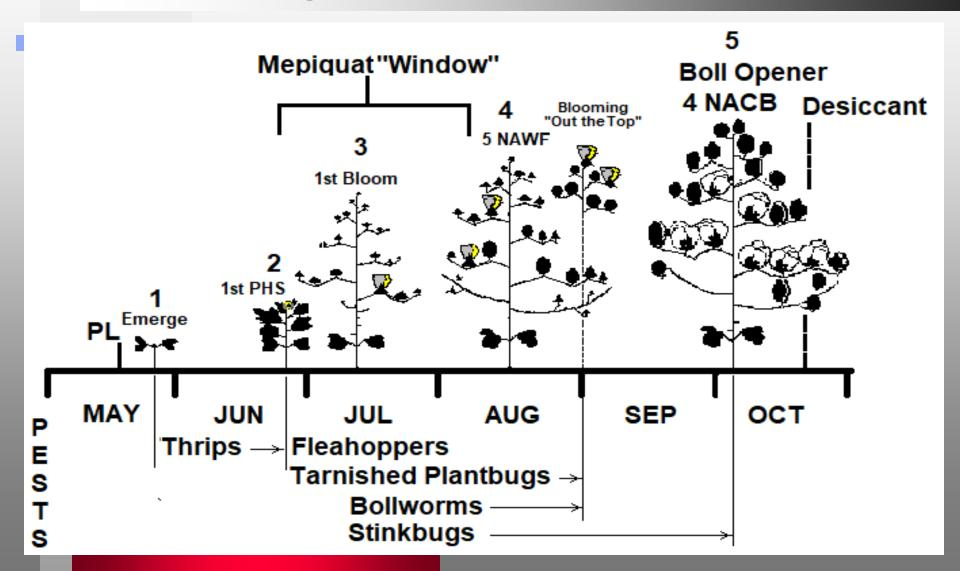
#### Know your plant

- know cotton plant growth and fruiting patterns--what the plants and fruit SHOULD look like (versus what they DO look like)
- stages of susceptibility to different pests

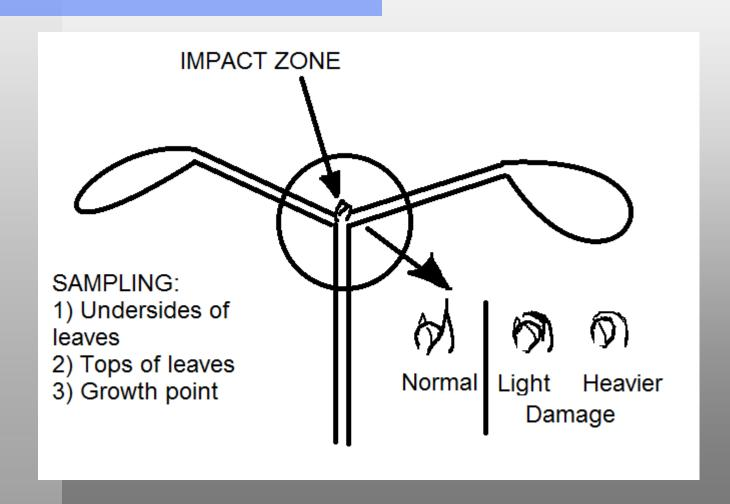
#### Know your pests

- What pests to look for; When to look for them; How to look for them; How many is too many?
- Know your options
  - Treatment thresholds, chemicals (costs, effectiveness, safety, effects on beneficials)


#### Management Benchmarks




## Scouting for Thrips



#### Growth Stage - 1st Pinhead Square



#### Adult Fleahopper and Damage






# Fruiting Position with Scar of Missing Square





## Signs of Fleahoppers and/or TPB



### Final Thoughts...

- Scout frequently, regularly, thoroughly!
- Can't afford crop delays or setbacks--You may not have enough time to recover lost time or lost fruit
- Timeliness is vital!
  - Scouting
  - Treatment

#### Questions?

 If you have questions, you can contact me at

Tel: (620) 222-4818, or

e-mail: southern.kansas.2@pcca.com

I like to text ;-)